




ELIMINATE PACKAGE THEFT

"After searching for some time and considering having something fabricated, I found the Box Gobbler. This is the best solution for package deliveries to unmanned offices or homes - the delivery folks like it, too. We only need to add an unlock code to the address label. Our install was easy in the stucco over plywood wall. Shipping was fast, the Box Gobbler was well packaged and It is very well built. The owners are very personable and helpful. I heartily recommend the Box Gobbler."

Jon Geyerman, Williston, ND



PACKAGE ONLY

Box Gobbler™ 1428

This through-wall package drop creates a safe space for package deliveries and manages the most common-sized boxes shipped.

- √ The 14 x 28-inch wall opening and roller bottom door will move packages through walls with ease
- ✓ K-Flex 2 inch Insulated door helps maintain heating and cooling efficiencies
- √ 4-6 digit keypad controller unlocks the door, just enter the code, open the door and then place packages in
- ✓ Top Quality Stainless Steel electronic rotary latch secures the door
- ✓ Works great in combination with our 3-foot conveyor ramp





PACKAGE ONLY

Box Gobbler™ 2828

Lockable Single Door Wall Hatch great for commercial applications.

FEATURES:

- ✓ Has a 28 x 28 inch opening for when the 85% of all packages isn't enough from our 1428 model
- ✓ K-Flex 2 inch Insulated door helps maintain heating and cooling efficiencies
- √ 4-6 digit keypad controller unlocks the door, just enter the code, open the door and then place packages in
- ✓ Top Quality Stainless Steel electronic rotary latch secures the door

PACKAGE ONLY

Box Gobbler™ 1428 with 3 foot Roller Conveyor Ramp

This through-wall package drop creates a safe space for package deliveries and manages the most common-sized boxes shipped and includes an additional 3 foot roller conveyor to keep packages moving.

- √ The 14 x 28-inch wall opening and roller bottom door will move packages through walls with ease
- √ K-Flex 2 inch Insulated door helps maintain heating and cooling efficiencies
- √ 4-6 digit keypad controller unlocks the door, just enter the code, open the door and then place packages in
- ✓ Top Quality Stainless Steel electronic rotary latch secures the door.
- ✓ Includes our 3-foot conveyor ramp



ONE OF THE BEST ADDITIONS TO OUR PROPERTY!

"This is one of the best additions to our property I have purchased to date. They have been extremely responsive to every call when I had a question during the order process and after the installation. Delivery services picked up on the change almost automatically and deliveries have been dry and secure. This will also add to property value at the time of sale."

Paul Muller



PACKAGE ONLY

Box Sentinel™ Tapered


This full cabinet insert is perfect for fences or column placements. It will receive large packages and works great for returns. It is available as a front loader only or as a dual door for applications where rear door package retrieval is required.

- ✓ Keeps your packages safe from pets, passersby, and the elements while having safe access to your deliveries from the rear
- ✓ Patented finger bottom design lifts parcels up and out when either door is opened
- ✓ Keypad controller secures the front door and works well for multiple deliveries
- ✓ Rear door features make access to parcels simple and secure
- ✓ The interior cabinet light comes on when either door is opened
- ✓ Solar options available















PACKAGE ONLY

Box Sentinel™ XL48

This extra large parcel only model works great for column, fence and stand alone placements. It is available as a single front door or dual door if you require rear door package retrieval. When integrated in a fence or column a second keypad is required to offer easy access to unlock the rear door.

- ✓ Offers twice the capacity of our standard parcel safe and still features our patented finger bottom design that lifts parcels up and out when either door is opened
- ✓ Speed limiters assist both doors when opening and closing
- √ Works well for multiple deliveries
- ✓ Dual Keypad access controls offers top security and easy access from both the front and rear
- ✓ Interior cabinet light comes on when either door is opened
- ✓ Solar power options available







PACKAGE ONLY

Package Cabin


This lockable Cabin utilizes all of our robust components and was designed for multifamily, HOA, and commercial use.




Package Cabin



Electronic Rotary Latches





easy package retrieval



MAIL & PACKAGE BOX

Box Sentinel™ with Letter Slot

This model is best if you only need inbound letter mail (not outbound letter mail) and package delivery. This model may also be used for free standing applications and is only available in dual door.

- ✓ Letter slot chutes mail to a separate drawer located above the parcel compartment that is only accessible from the rear
- √ Keypad controller secures the front door and works well for multiple deliveries
- ✓ Patented finger bottom design offers easy delivery and retrieval access by lifting the heaviest packages up and out when either door is opened
- ✓ Can receive up to 26"x18"x16" packages (85% of all packages shipped)
- ✓ Interior cabinet light illuminates when either door is opened



800.910.4251 T **mbsentinel.com** OR CAL



BSLS-DEL





ORDER AT mbsentinel.com OR CALL 800.910.4251



MAIL & PACKAGE BOX

Mailbox Sentinel™

This parcel safe can easily receive and return letter mail. It is available as a single door only. Call for more details.

FEATURES:

- √ Can receive up to 26"x18"x16" packages (85% of all packages shipped)
- ✓ Interior cabinet light illuminates when either door is opened
- ✓ Letter slot keeps mail separate from the package compartment on the front. Both letter and packages are accessible from the rear.
- √ Keypad controller secures the front door and works well for multiple deliveries
- ✓ Patented finger bottom design offers easy delivery and retrieval access by lifting the heaviest packages up and out when either door is opened
- √ Has a separate outbound letter compartment
- ✓ Solar power options available

I SPENT A LOT OF TIME RESEARCHING

We absolutely love our Mailbox Sentinel!
While building our new home, I spent a
lot of time researching anti-theft parcel
boxes. The MB Sentinel combination mail
and package box was the perfect find!
We feel much more comfortable ordering
online, knowing that our packages and
mail will be secure until we get home
to retrieve them. It is a bonus that the
mailbox and parcel box are all-in-one. We
couldn't be more satisfied!

Sue Mirmam







ORDER AT mbsentinel.com OR CALL 800.910.4251



MAIL & PACKAGE BOX

Mailbox Sentinel™ XL48

This extra large full-service mailbox and parcel safe works great for column, fence and stand alone placements. When integrated in a fence or column a second keypad is required to offer easy access to unlock the rear door.

- ✓ Offers twice the capacity of our standard parcel safe and still features our patented finger bottom design that lifts parcels up and out when either door is opened
- ✓ Speed limiters assist both doors when opening and closing
- ✓ Patented finger bottom design offers easy delivery and retrieval access by lifting the heaviest packages up and out when either door is opened
- ✓ Letter slot chutes mail to a separate drawer located above the parcel compartment that is only accessible from the rear
- √ Has a separate outbound letter compartment
- ✓ The interior cabinet light comes on when either door is opened
- ✓ Solar power options available









ORDER AT mbsentinel.com OR CALL 800.910.4251