TULSA PLANT • TULSA, OKLAHOMA



Rising in the Colorado Rockies, the Arkansas River is the source of rich red clay deposits fired to perfection in Acme Brick Company's Tulsa Plant. This facility offers brick in transcendent reds and rich browns, each in a broad selection of sizes and textures. In recent years, a vigorous product-development program has expanded the plant's selection even further. Our products now include versatile, economical thinBRIK in all standard colors and most standard sizes. The images in this brochure represent our selection as of press time. For our current selection, as well as advanced visualization tools, please consult our online resource at brick.com/onlinetools or our Tulsa Plant at (brick.com/plants/tulsa-plant). Please note: The colors reproduced here are the best that technology can offer, but ask your Acme sales professional for physical samples before making selections.

NIKA

Metro At Brady Tulsa, OK TUP Special Brady Blend, Ruff Texture, King Size









Hampton Mill (052) KS H




Gunnison River HT (045) KS ES H







Windsor Park (004)
MS ES
V B S R
KS
V S
CS
V



Summer Vineyard (035) KS H








Allentown (008) MS KS V



Grays Harbor (017) KS H



Napa Valley (033) MS B H KS NS CS H ES B H R



Bourbon Street (889)



Torrington (055) KS ES H




Covertry Cottage (892)
MS KS
H



Webb Forensic Science Institute University of Central Oklahoma, Edmond, OK Tulsa Plant OSBI Custom Blend, Modular, Velour







Old Town (007) KS ES H

MODULAR	3 5/8 x 2 1/4 x 7 5/8
KING SIZE	2 3/4 x 2 5/8 x 9 5/8
ESTATE	2 3/4 x 3 5/8 x 9 5/8
UTILITY	3 5/8 x 3 5/8 x 11 5/8
NORMAN	3 5/8 x 2 1/4 x 11 5/8
CLOSURE	3 5/8 x 3 5/8 x 7 5/8
PAVER	3 5/8 x 7 5/8 x 1 5/8

Sizes Listed: Thickness (depth in wall) x height x length All sizes are in inches



Nigh University Center University of Central Oklahoma Edmond, OK TUP002 Garnet, Modular, Velour

ACME BRICK SHAPES & SIZES



Execute your boldest designs – sharp corners, dramatic shadows, stately columns, soaring arches - entirely in brick. Acme Brick's Tulsa Plant maintains a comprehensive special-shapes program that includes arches, bullnoses, caps, coping, coves, radius units, shelf angles, slope sills, soldiers, watertables, and more. For a gallery of commonly produced special shapes, consult the Acme Brick Pocket Guide to Brick Construction, available from your Acme representative or downloadable from brick.com as a PDF file.

For the ultimate degree of design freedom, specify your own custom shapes, manufactured to order according to your exact specifications. Working directly from architectural plans, Acme's special-shapes team will collaborate with the design team to develop drawings for each shape needed, as well as elevations, exposed surfaces, dimensions, estimated quantities needed, and pricing.

When the project calls for something special, you can rely on the sales, technical, and manufacturing teams at Acme Brick to help you strike the perfect balance of aesthetics and value.



FRONT COVER: ConocoPhillips OSU Alumni Center Oklahoma State University Stillwater, OK Tulsa Plant OSU Custom Blend, Modular, Velour

BACK COVER: Center for Transformative Learning University of Central Oklahoma Edmond, OK TUP Special UCO Blend, Modular, Velour



3024 Acme Brick Plaza, Fort Worth, Texas 76109 • 800-792-1234 • brick.com a Berkshire Hathaway company